Aurora Pro




S8-120GANT

N-type Bifacial Dual Glass Mono Module

500 - 525W / Power Output

0~5W / Pmax Tolerance

23.29% / Maximum Module Efficiency



Outstanding Low Light Performance Higher power output even under low-light environments like on cloudy or foggy days.



Better Temperature Coefficient

Higher power generation under working conditions, thanks to passivating contact cell technology



Lower LCOE Higher bifaciality, higher power output and lower BOS cost



PID)

Wider Applicability

More application scenes like BIPV, vertical installation, snowfield, high-humid, windy and dusty area

10%-30% Additional Power Generation

30 years lifespan brings 10%-30% additional power generation comparing with conventional P-type module

Zero LID (Light Induced Degradation) N-type solar cell has no LID naturally which can increase power generation

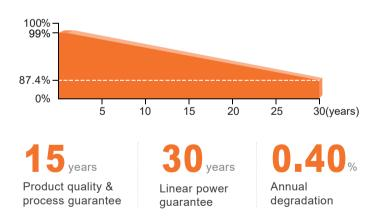
PID Resistance

Excellent Anti-PID performance guarantee via optimized mass-production process and materials control

Enhanced Mechanical Load

Certified to withstand: wind load (2400 Pascal) and snow load (5400 Pascal)

Linear Performance Warranty



Product Certification

ISO9001: 2015: Quality Management System ISO14001: 2015: Environment Management System ISO45001: 2018: Occupational health and safety management systems IEC61215, IEC61730, IEC62716



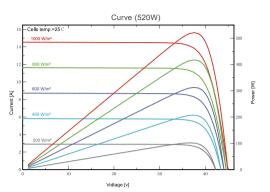
Different markets have different certification requirements. Also, the products are under rapid innovation. Please confirm the certification status with regional sales representatives.

Aurora Pro

RS500~525S8-120GANT

Module Specification

Cell Type	120 [2 x (10 x 6)] / 182*95.8mm				
Dimensions (mm)	1988*1134*30				
Weight (kg)	28				
Front Cover	2.0mm, Anti-Reflection Coating				
Rear Cover	2.0mm, Heat Strengthened Glass				
Junction Box	IP68 (3 diodes)				
Cables	TUV 1x4.0mm², (+):300mm/(-): 300mm or Customized length				
Connector Type	MC4-EVO2 / MC4 compatible				



Electrical Specifications

Module Type	RS500S8	3-120GANT	RS505S8	-120GANT	RS510S8	3-120GANT	RS515S8	-120GANT	RS520S8	3-120GANT	RS525S8	3-120GANT
Testing Condition	STC ¹	NOCT ²	STC	NOCT	STC	NOCT	STC	NOCT	STC	NOCT	STC	NOCT
Maximum Power (Pmax/W)	500	378	505	381	510	385	515	389	520	392	525	396
Maximum Power Current (Imp/A)	13.64	11.09	13.71	11.15	13.78	11.21	13.85	11.27	13.92	11.33	13.99	11.39
Maximum Power Voltage (Vmp/V)	36.66	34.05	36.84	34.20	37.02	34.34	37.19	34.49	37.36	34.63	37.53	34.78
Short-circuit Current (Isc/A)	14.26	11.71	14.33	11.76	14.40	11.81	14.47	11.86	14.54	11.91	14.61	11.96
Open-circuit Voltage (Voc/V)	44.13	41.43	44.33	41.62	44.53	41.81	44.73	42.00	44.93	42.19	45.13	42.38
Module Efficiency (%)	22	2.18	22	2.40	22	2.62	22	2.84	23	3.07	23	3.29

¹STC: Irradiance 1000W/m², Cell Temperature 25°C, AM 1.5

 $^2\,\text{NOCT:}$ Irradiance 800W/m², Ambient Temperature 20°C, Wind Speed 1m/s

Electrical Specifications(BNPI¹)

Nameplate Power (W)	500	505	510	515	520	525
Maximum Power (Pmax/W)	545	550	556	561	567	572
Maximum Power Current (Imp/A)	14.87	14.94	15.02	15.10	15.17	15.25
Maximum Power Voltage (Vmp/V)	36.66	36.84	37.02	37.19	37.36	37.53
Short-circuit Current (Isc/A)	15.54	15.62	15.70	15.77	15.85	15.92
Open-circuit Voltage (Voc/V)	44.13	44.33	44.53	44.73	44.93	45.13

¹ BNPI: Front radiation 1000W/m², Rear radiation 135W/m², Module temperature 25°C, AM=1.5

I Temperature Characteristics

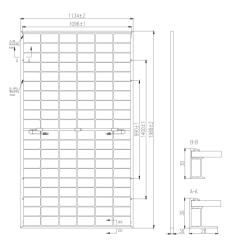
Nominal Operating Cell Temperature (NOCT/°C)	42±2	
Temperature Coefficient of Pmax (%/°C)	-0.310	
Temperature Coefficient of Voc (%/°C)	-0.26	
Temperature Coefficient of Isc (%/°C)	+0.046	

Packaging

Container	20GP	40HQ
Pallet Dimensions (mm)	2030*1125*2200	2030*1125*2516
Pieces per Pallet	63	72
Pieces per Container	315	792

Operating Conditions

Operating Temperature (°C)	-40 to +85
Maximum System Voltage (V)	1500 DC (IEC)
Overcurrent Protection Rating (A)	30
Protection Class	Class II
Max. Test Load, Push/Pull (Pa)	Front 5400 / Back 2400





Yancheng Runda PV CO.,Ltd

 Add: No.199 Yanqiao Road, Tanghe Street, Jianhu County, Yancheng City Jiangsu Province, China

 Tel: +86-0510-83801000
 E-mail: sales@rundapv.com
 Website: www.rundapv.com

CAUTION: READ SAFETY AND INSTALLATION INSTRUCTIONS BEFORE USING THE PRODUCT.

© 2024 Runda Solar All rights reserved. Contents included in this datasheet are subject to change without notice.

No special undertaking or warranty for the suitability of special purpose or being installed in extraordinary surroundings is granted unless as otherwise specifically committed by manufacturer in contract document.